





Adult Crisis Stablization Unit

14 Beds

Number of Admissions

223

Average Daily Census

17.81

Average Daily Admissions

7.19

Referral Breakdown		
Self / Family		59
Be Well Mobile		53
Law Enforcement		47
Emergency Dept.	23	
CAT / PERT	20	
Other*		
Be Well Intracampus 10		

Other Referral Descriptions

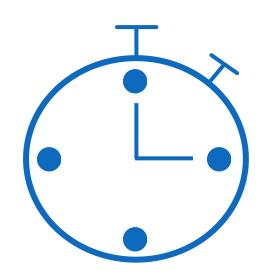
*MHRS Outpatient (5)

*MHRS SUD Residential Tx

(4)

*City Net

(2)



% of Readmissions within 48 Hours

1.8%







Adolescent Crisis Stablization Unit

8 Reds

Number of Admissions

38

Average Daily Census

2.06

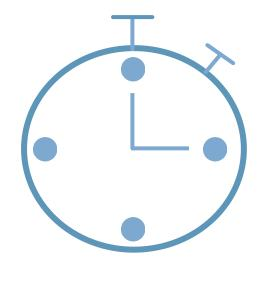
Average Daily Admissions

1.23

Referral Breakdow	n				
CAT / PERT					19
Emergency Dept				7	
Parent / Family			4		
Be Well Mobile		3			
Law Enforcement		3			
MHRS Full Service Partnership	2				

Other Referral Descriptions

N/A



% of Readmissions within 48 Hours

0%





Crisis Residential Program

15 Beds

Number of Admissions

24


Average Daily Census

12.9

Average Daily Admissions

0.77

Referral Breakdown	Other Referral Descriptions
Be Well CSU 11	Descriptions
Emergency Dept. 5	N/A
College CSU 4	
College PET 2	
HCA CSU 1	
Self 1	



% of Readmissions within 48 Hours

0%







Sobering Center

12 Beds

Number of Admissions

146

Average Daily Census

8.1


Average Daily Admissions

4.71

Referral Breakdown					
Self / Family 77					
Be Well Mobile 48					
City Net 11					
Law Enforcement 6					
Mental Health Outpatient					
HR360 WM* *HR360 Withdrawal Management					

Other Referral Descriptions

N/A



% of Readmissions within 48 Hours

4.8%







SUD Men's and Women's Residential Units

15 Female Beds15 Male Beds

Number of Admissions

8 Men
10 Women

Average Daily Census

14 Men11 Women

Number of Discharges

7 Men2 Women

Admission Referral Breakdown

HR360 Withdrawal Management

Discharge Breakdown

Completed Tx - no Confirmed Linkage

Declined to Complete Tx - no Linkage

Completed TX - Confirmed Linkage

Linked to Higher Level of Care

Other Type of Discharge

Total Individuals were served this month







Withdrawal Management

12 Beds

Number of Admissions

22 Men
10 Women

Average Daily Census

Number of Discharges

20 Men
14 Women

Admission Referral Breakdown

Be Well OC Sobering Center

Self Referral

Crisis Stabilization
Unit

Discharge Breakdown

Linked to SUD Residential Program

Referred to ART Team

Declined Continuing Services

*TX = Treatment

Total Individuals were served this month