





Adult Crisis Stablization Unit

14 Beds

Number of Admissions

204

Average Daily Census

16.8

Average Daily Admissions

6.58

Referral Breakdown	
Be Well Mobile	55
Self / Family	52
Law Enforcement	37
Be Well Intracampus 22	
CAT / PERT 20	
Hospital ED	
Other*	

Other Referral
Descriptions

*City Net
(4)

*Non Be Well Crisis
Residential Services(2)


*MHRS
Outpatient (1)

*MHRS SUD
Residential Tx (1)

*Outreach and

(1)

Engagement



% of Readmissions within 48 Hours

0.5%







Adolescent Crisis Stablization Unit

Number of Admissions

49

Average Daily Census


3.81

Average Daily Admissions

1.58

Referral Breakdown				
CAT / PERT			17	
Hospital ED		8		
Parent / Family		7		
Be Well Mobile		6		
Law Enforcement		6		
Other*	3			
Mental Health Outpatient				

Other Referral Descriptions	
*School	(2)
*Therapist	(1)



% of Readmissions within 48 Hours

2%





Crisis Residential Program

15 Beds

Number of Admissions

27


Average Daily Census

11.5

Average Daily Admissions

0.87

Referral Breakdown	Other Referral Descriptions
Be Well CSU 12	Outreach &
Hospital ED 4	Engagement (1)
Self 4	*Exodus CRP LA
College CSU 3	(1)
Other*	
CAT / PERT 1	
HCA CSU 1	



% of Readmissions within 48 Hours

0%







Sobering Center

12 Beds

Number of Admissions

147

Average Daily Census

8.2


Average Daily Admissions

4.74

Referral Breakdown		
Self / Family		65
Be Well Mobile		46
City Net	21	
Law Enforcement 10		
Crisis Res - Telecare		
Hospital ED		

Other Referral Descriptions

N/A



% of Readmissions within 48 Hours

1.4%







SUD Men's and Women's Residential Units

15 Female Beds

15 Male Beds

Number of Admissions

Average Daily Census

Number of Discharges

Men

Women

14 Men12 Women

8 Men

5 Women

Admission Referral Breakdown

ART (Assessment for Residential Treatment) Team

HR360 Withdrawal Management 4

Discharge Breakdown

Completed Tx - Confirmed Linkage

Declined to Complete Tx - no Linkage

Completed TX - no Confirmed Linkage

1

*TX = Treatment

Total Individuals were served this month







Withdrawal Management

12 Beds

Number of Admissions

14 Men
4 Women

Average Daily Census

3

Number of Discharges

13 Men

4 Women

Admission Referral Breakdown

Be Well OC Sobering Center

8

Walk-in / Self Referral

Discharge Breakdown

Declined Continuing Services

Linked to SUD Residential

4

Referred to ART or Outpatient

*TX = Treatment

Linked to Higher LOC 1

25 Total Individuals were served this month